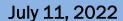
Home Care Provider Referral Portal – Summary

NOTE: Data does not include referrals for the OHA@Home Cost Share program or managed care.

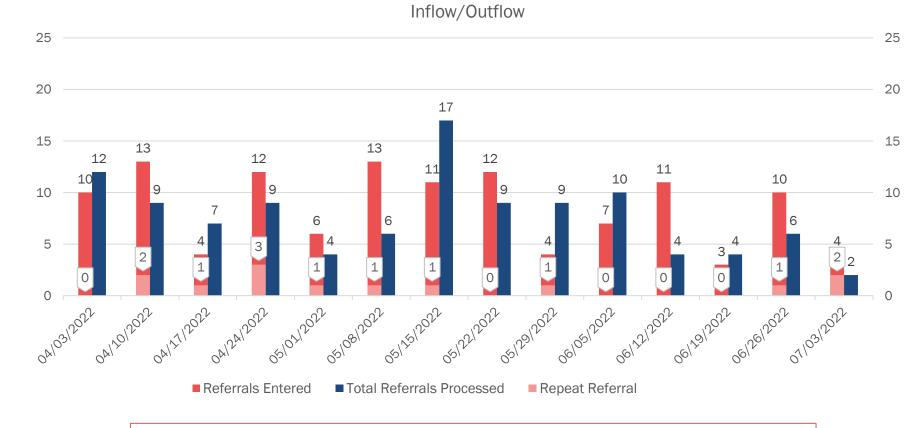


297 Total Referrals

- 85 Available
- 12 Selected (for review by provider)
- 200 Processed (with service authorized in the past six months)

Percent of Total
Referrals Processed
(within past six months)

67%



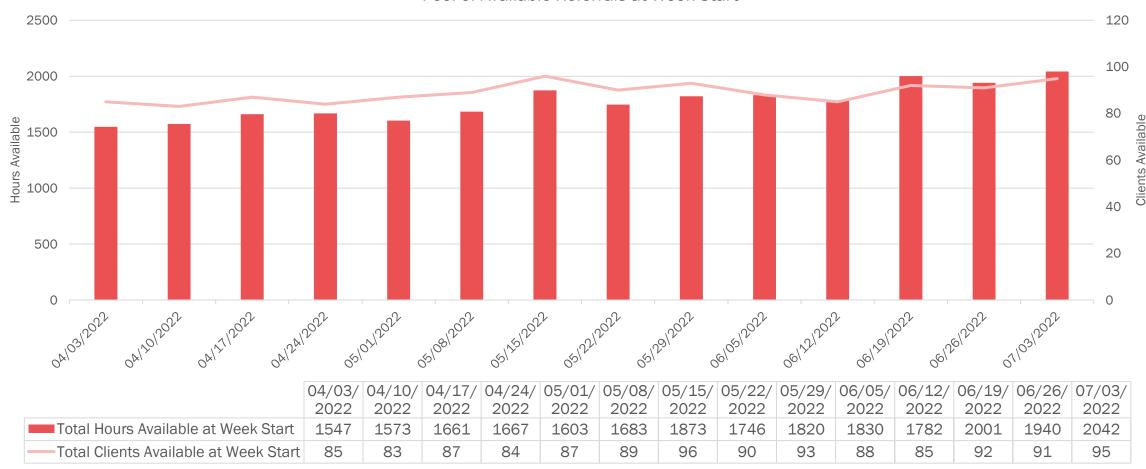
Referrals Entered (red bar): Referrals entered during the week by case managers requesting service Total Referrals Processed (blue bar): Referrals accepted for service by providers, during the week Repeat Referral (pink bar with shield shaped number): Referrals previously accepted with service initiated; service ended; case managers re-entered onto referral portal during week seeking service again

Home Care Provider Referral Portal - Referral Status

NOTE: Data does not include referrals for the OHA@Home Cost Share program or managed care.

95 individuals waiting for total of 2,042 hours of service

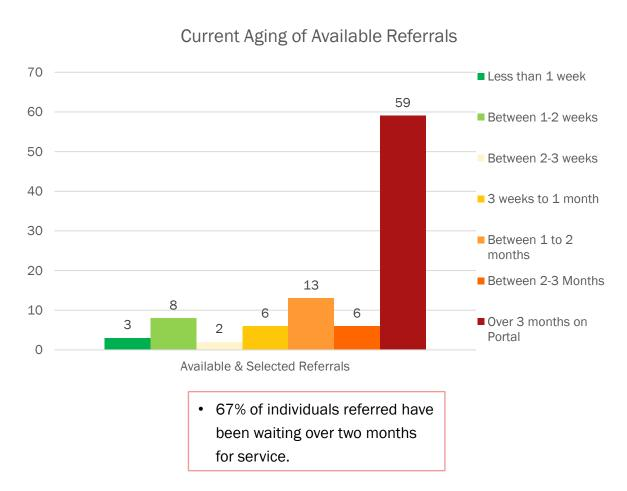
Pool of Available Referrals at Week Start

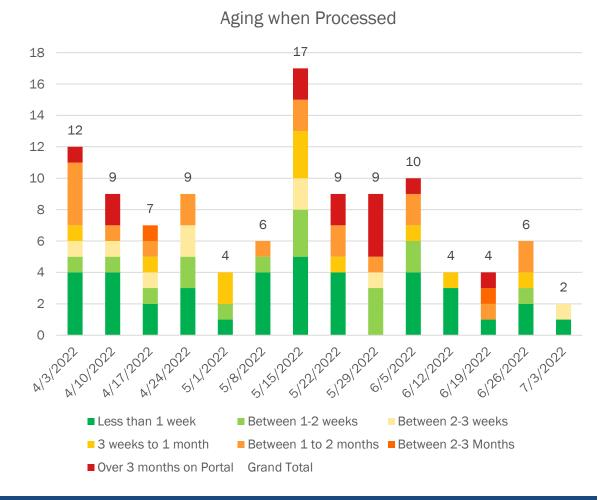


Home Care Provider Referral Portal - Days of Service

NOTE: Data does not include referrals for the OHA@Home Cost Share program or managed care.

Case managers assign referrals an urgency level of 2 days, 5 days, or 14 days to be filled.





Home Care Provider Referral Portal - Referrals Available and Processed **By Zip Code**

NOTE: Data does not include referrals for the OHA@Home Cost Share program or managed care.

Postal Code	Region Name	Available/Selected	Processed	Postal Code	Region Name	Available/Selected	Processed
02806	Barrington	0	1	02882	Narragansett/Point Judith	2	0
02809	Bristol	3	1	02885	Warren	1	3
02813	Charlestown	3	0	02886	Warwick	2	7
02814	Chepachet	1	0	02888	Warwick	1	3
02816	Coventry	4	7	02889	Warwick	1	7
02818	East Greenwich	6	2	02891	Westerly	2	0
02822	Exeter/Escoheag	1	0	02893	West Warwick	2	8
02825	Foster	2	0	02895	Woonsocket	7	14
02830	Harrisville/Burrillville	0	1	02896	North Smithfield	0	3
02832	Hope Valley, Richmond	2	0	02903	Providence	3	7
02835	Jamestown	1	2	02904	Providence/North Providence	1	17
02838	Manville	0	1	02905	Providence/Cranston	1	8
02840	Newport	14	3	02906	Providence	1	1
02842	Middletown	2	2	02907	Providence/Cranston	3	12
02852	North Kingstown	6	0	02908	Providence/North Providence	1	6
02859	Pascoag	1	0	02909	Providence	4	7
02860	Pawtucket	0	13	02910	Cranston/Providence	0	1
02861	Pawtucket	1	3	02911	North Providence/Providence	2	3
02863	Central Falls	0	4	02914	East Providence	5	5
02864	Cumberland	1	11	02915	Riverside	1	4
02865	Lincoln	0	6	02916	Rumford	0	1
02871	Portsmouth	0	2	02917	Smithfield	0	3
02876	Slatersville	1	0	02919	Johnston/Providence	0	10
02878	Tiverton	4	0	02920	Cranston	2	7
02879	Wakefield/Narragansett/PD/SK	2	2	02921	Cranston	0	2

> The red shaded columns show numbers of referrals currently available out of the total entered into the referral portal since its 3/3021 inception. The blue shaded column shows number of referrals processed in the past six months. No referrals have been received in postal code areas that are not listed.

Home Care Provider Referral Portal

NOTE: Data does not include referrals for the OHA@Home Cost Share program or managed care.

Referrals Available and Processed Based on Primary Diagnosis

Primary Diagnosis	Number Currently Available	Total Number Processed (within past 6 months)	Percent Processed (within past 6 months)
Behavioral disorders	3	3	50%
Cardiovascular disorders	14	28	67%
Dementia disorders	5	5	50%
Developmental disorders	1	1	50%
Endocrine disorders	7	19	73%
Muscular/skeletal disorders	29	62	68%
Neurological disorders	15	18	55%
Respiratory disorders	8	28	78%
Urinary/reproductive disorders	3	1	25%
Unknown	12	35	74%
Grand Total	97	200	67%

Referrals Available and Processed Based on Hours Requested

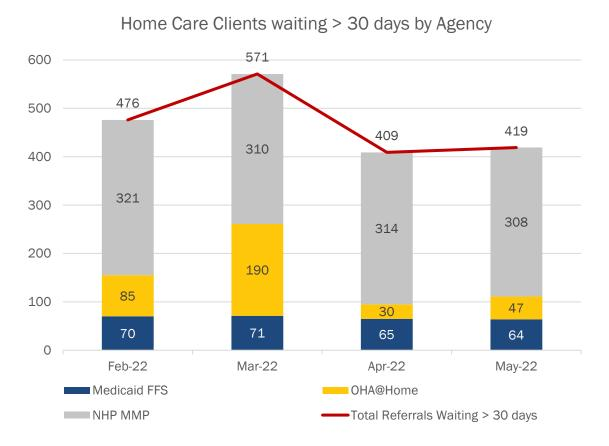
Hours Per Week Requested	Referrals Currently Available	Total Process (within past Number	
1-10 hours	37	98	73%
11-20 hours	21	35	63%
21-30 hours	15	28	65%
31-40 hours	9	16	64%
41 hours plus	15	23	61%
Grand Total	97	200	67%

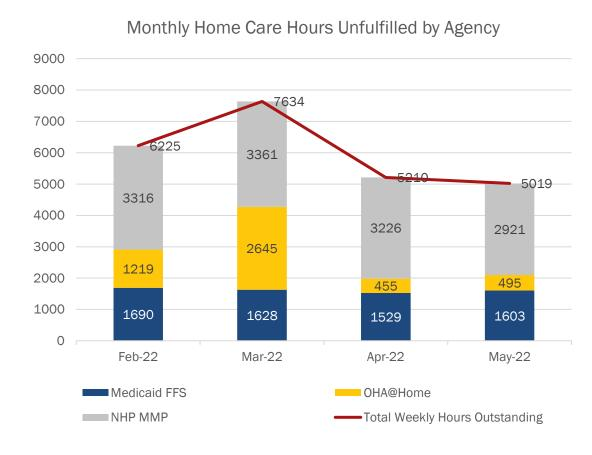
Referrals Available and Processed Based Consumer Language

Primary Language	Referrals Currently Available	Total Process (within past Number	: 6 months)
English	86	173	67%
Spanish	7	16	70%
Portuguese	2	3	60%
Haitian Creole	0	0	0%
Mandarin	1	1	50%
Cambodian	0	2	100%
Russian	1	2	67%
Armenian	0	2	100%
Tigrinya	0	1	100%
Grand Total	89	213	71%

Home Care Provider Referral Portal - Detail by Program

Home Care referrals for OHA@Home Cost Share program participants and Neighborhood Health Plan of RI members are not tracked in the referral portal. Information is gathered separately and shown in the charts below.





Home Care Provider Referral Portal – Contact Information

Agency	Contact About	Telephone	Email
Gainwell Technologies Help Desk	Claim Status	401-784-8100	
Gainwell Technologies Marlene Lamoureux, Provider Representative	Provider Education and Training	401-784-3805	Marlene.Lamoureux@gainwellte chnologies.com
Department of Human Services	Eligibility and Prior Authorizations	401-415-8455	DHS.LTSS@dhs.ri.gov
Medicaid/Office of Community Programs	Prior Authorizations and general Home Care Provider Referral Portal issues	401-462-6393	OHHS.OCP@ohhs.ri.gov
Office of Healthy Aging	Prior Authorizations <u>NOTE</u> : Contact the regional case management agency first (see next page). If issues remain unresolved, contact OHA.	401-462-0568	Melody.Rodrigues@oha.ri.gov

Home Care Provider Referral Portal – Contact Information

OHA Regional Case Management Agencies

Agency	Telephone	Email	
Child and Family Services - Newport/Middletown	401-848-4121	jeyre@childandfamilyri.org	
Child and Family Services - Providence	401-780-2213	jeyre@childandfamilyri.org	
East Bay CAP	401-490-1152	rcovington@ebcap.org	
Tri-County CAP	401-709-2643	rspirito@tricountyri.org	
West Bay CAP	401-924-5250	slopatka@westbaycap.org	

Updated Home Care Provider Referral Portal data reports will be available each month on the EOHHS website.